

Opinion Poll

Kitamu House
P.O. Box 987 - 00300
Nairobi Kenya
Tel: 0735 555 512/0735 555 512
Email: info@mizaniafrica.com

Website: www.mizaniafrica.com

KAJIADO COUNTY

To understand voter preferences in Kajiado County, Mizani Africa conducted an Opinion Survey between 24th & 31st January 2022 across 5 Constituencies

METHODOLOGY

Sampling

Random Sampling distributed proportionate to population size across 5 Constituencies in Kajiado County

Sample Size

1,500 Across Kajiado County



Data Collection

Face-face interviews at the household level

Population

Kajiado County adults of 18 years & above living in rural & urban areas.

Margin of Error

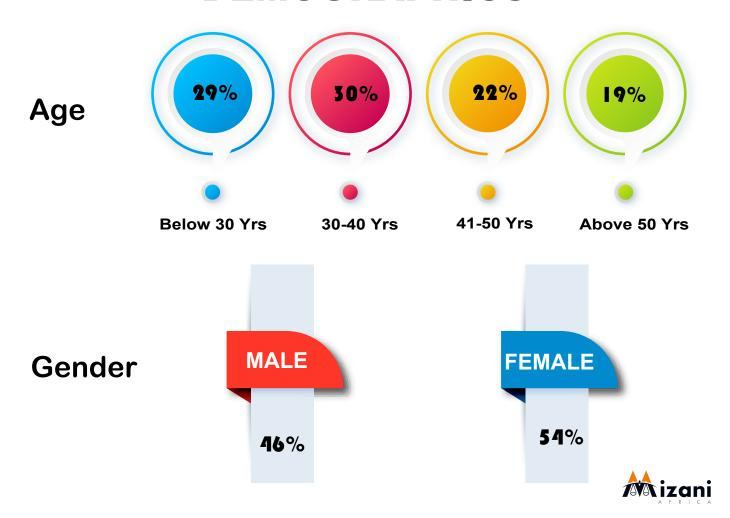
+/- 3



Confidence Level

95%

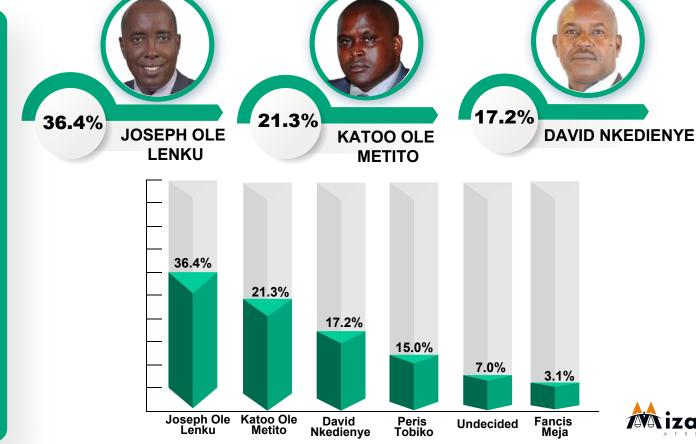
DEMOGRAPHICS



GUBERNATORIAL SEAT

Comparative Analysis of Possible Aspirants

Voters were asked whom they would vote for as their Governor, if elections were held today?

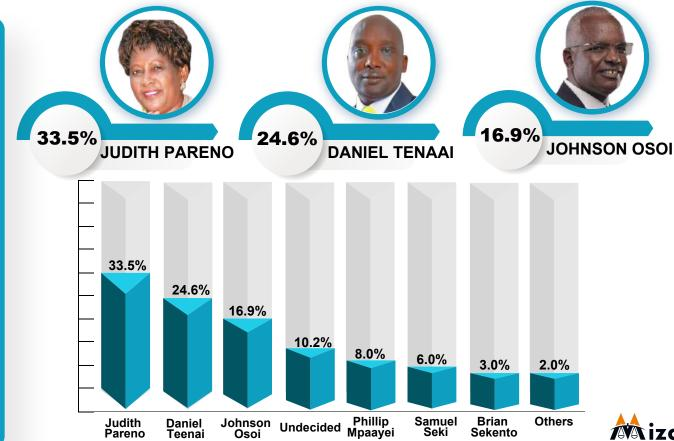




SENATORIAL SEAT

Comparative Analysis of Possible Aspirants

Voters were asked whom they would vote for as their Senator, if elections were held today?

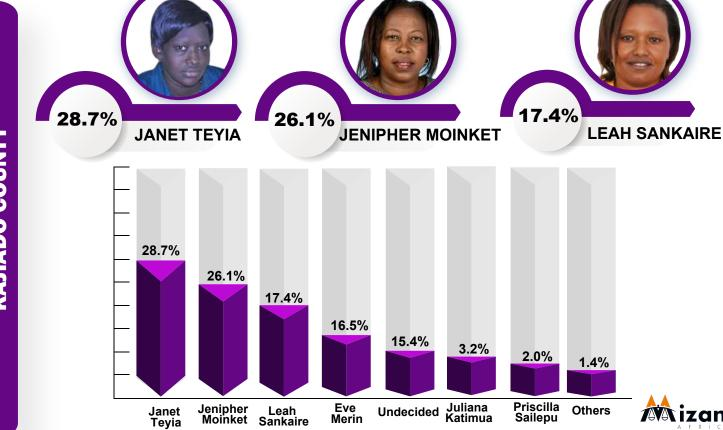


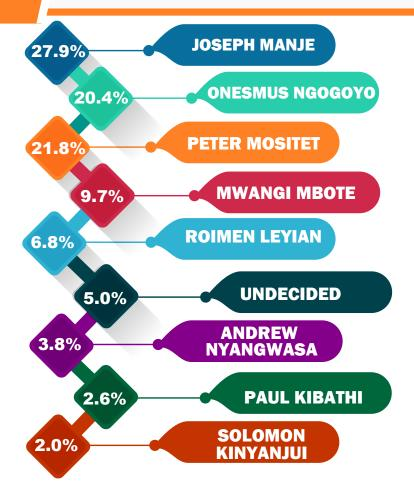


WOMAN REP. SEAT

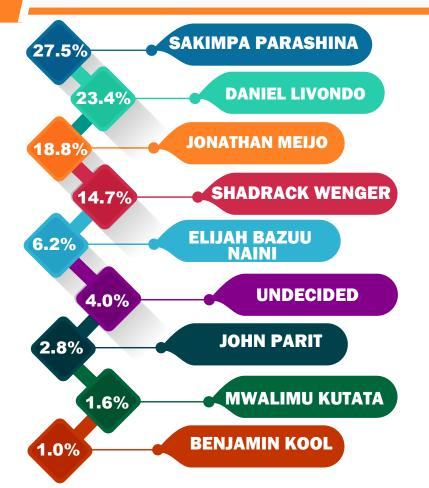
Comparative Analysis of Possible Aspirants

Voters were asked whom they would vote for as their Women Rep, if elections were held today?

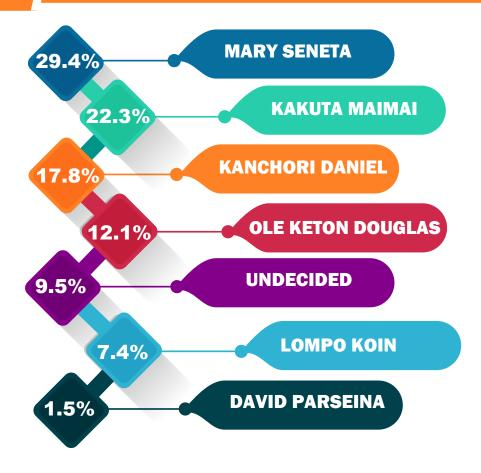




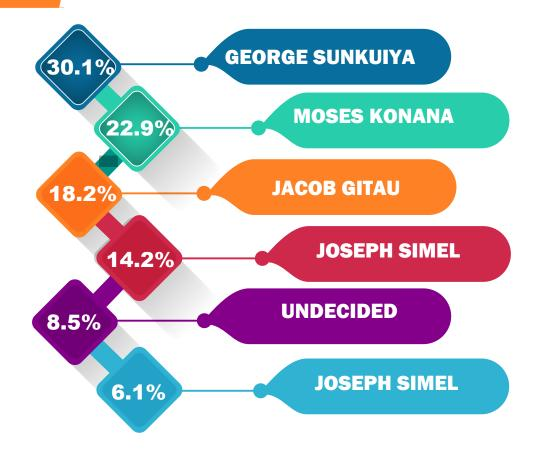




















PRESIDENTIAL SEAT

Comparative Analysis of Possible Aspirants

Voters were asked whom they would vote for as their President, if elections were held today



RAILA ODINGA **50.9**%



WILLIAM RUTO

44.1%



KALONZO MUSYOKA

4.0%



OTHERS

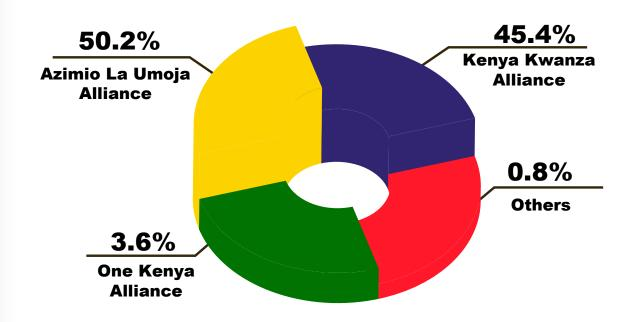
1.0%



POLITICAL PARTIES

Comparative Analysis of Political Parties

Voters were asked which would be their most Preferred Political Party Alliances if the election were held today.









+254735555518 +254735555512



@Mizaniafrica

